

#### **Technical data**

					ata
 411	LU	u	IIa	u	ala

Valve Size	1" [25]
Fluid	chilled or hot water, up to 60% glycol
Fluid Temp Range (water)	0250°F [-18120°C]
Body Pressure Rating	600 psi
Close-off pressure ∆ps	200 psi
Flow characteristic	equal percentage
Servicing	maintenance-free
Flow Pattern	2-way
Leakage rate	0% for A – AB
Controllable flow range	75°
Cv	7.4
Body pressure rating note	600 psi
Cv Flow Rating	A-port: as stated in chart B-port: 70% of A – AB Cv
Valve body	Nickel-plated brass body
Stem seal	EPDM (lubricated)
Seat	PTEF

#### Materials

Valve body	Nickel-plated brass body
Stem seal	EPDM (lubricated)
Seat	PTFE
Pipe connection	NPT female ends
O-ring	EPDM (lubricated)
Ball	stainless steel
Non-Spring	LRB(X) NR

# **Suitable actuators**

## Safety notes



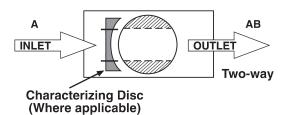
WARNING: This product can expose you to lead which is known to the State of California to cause cancer and reproductive harm. For more information go to www.p65warnings.ca.gov

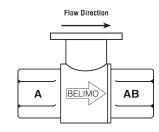
### **Product features**

#### Application

This valve is typically used in air handling units on heating or cooling coils, and fan coil unit heating or cooling coils. Some other common applications include Unit Ventilators, VAV box re-heat coils and bypass loops. This valve is suitable for use in a hydronic system with variable flow.

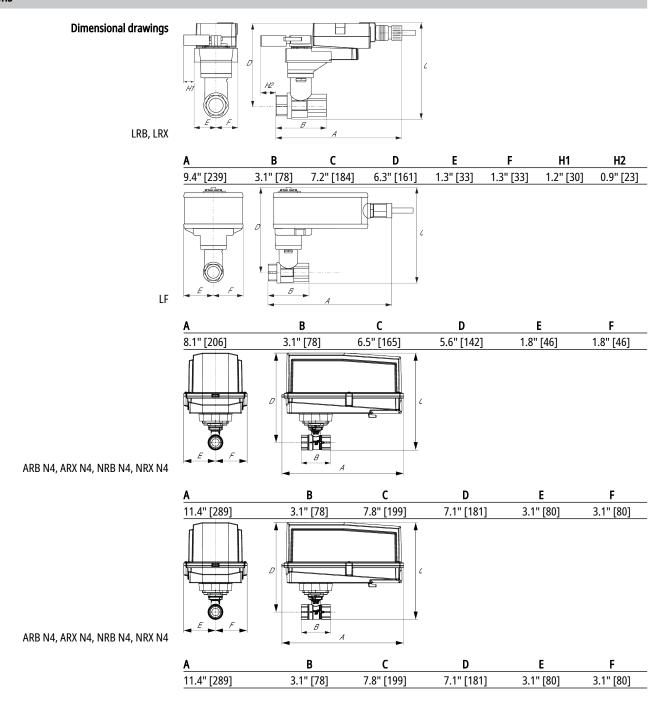
### Flow/Mounting details







## **Dimensions**



**Technical data sheet** 

LRX24-SR-T

Modulating, Non-Spring Return, 24 V, for DC 2...10 V or 4...20 mA







Technical dat
---------------

Electrical data	Nominal voltage	AC/DC 24 V		
	Nominal voltage frequency	50/60 Hz		
	Power consumption in operation	1.5 W		
	Power consumption in rest position	0.2 W		
	Transformer sizing	3 VA (class 2 power source)		
	Electrical Connection	Screw terminal (for 26 to 14 GA wire)		
	Overload Protection	electronic thoughout 090° rotation		
Functional data	Operating range Y	210 V		
	Operating range Y note	420 mA w/ ZG-R01 (500 Ω, 1/4 W resistor)		
	Input Impedance	100 k $\Omega$ for 210 V (0.1 mA), 500 $\Omega$ for 420 mA		
	Position feedback U	210 V		
	Direction of motion motor	selectable with switch 0/1		
	Manual override	external push button		
	Angle of rotation	90°		
	Angle of rotation note	adjustable with mechanical stop		
	Running Time (Motor)	90 s		
	Noise level, motor	35 dB(A)		
	Position indication	Mechanically, pluggable		
Safety data	Degree of protection IEC/EN	IP54		
	Degree of protection NEMA/UL	NEMA 2 UL Enclosure Type 2		
	Agency Listing	cULus acc. to UL60730-1A/-2-14, CAN/CSA E60730-1:02, CE acc. to 2014/30/EU		
	Quality Standard	ISO 9001		
	Ambient temperature	-22122°F [-3050°C]		
	Storage temperature	-40176°F [-4080°C]		
	Ambient humidity	max. 95% r.H., non-condensing		

maintenance-free

1.1 lb [0.50 kg]

## Safety notes



Weight

- 3/8"-16 shaft clevis for AHK/AH.
- Battery Back Up System for SY(7~10)-110
- 5/16" shaft clevis for LH.

Servicing

Weight

- Cable to ZIP-RS232 US to diagnostic/programming socket.
- MFT95 resistor kit for 4 to 20 mA control applications.

#### **Electrical installation**

Technical data sheet LRX24-SR-T

#### > INSTALLATION NOTES

<u>1</u> Provide overload protection and disconnect as required.

Actuators may be connected in parallel. Power consumption and input impedance must be observed.

Actuators may also be powered by 24 VDC.

6\ Only connect common to negative (-) leg of control circuits.

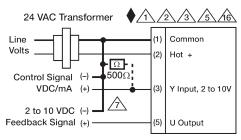
 $\bigwedge$  A 500  $\Omega$  resistor (ZG-R01) converts the 4...20 mA control signal to 2...10 V.

 $\Lambda_{16}$  Actuators are provided with a numbered screw terminal strip instead of a cable.

Meets cULus requirements without the need of an electrical ground connection.

## / Warning! Live Electrical Components!

During installation, testing, servicing and troubleshooting of this product, it may be necessary to work with live electrical components. Have a qualified licensed electrician or other individual who has been properly trained in handling live electrical components perform these tasks. Failure to follow all electrical safety precautions when exposed to live electrical components could result in death or serious injury.



2...10 V / 4...20 mA Control