



Technical data

Functional data

Valve Size	0.5" [15]
Fluid	chilled or hot water, up to 60% glycol
Fluid Temp Range (water)	0250°F [-18120°C]
Body Pressure Rating	600 psi
Close-off pressure ∆ps	200 psi
Flow characteristic	A-port equal percentage, B-port modified for constant common port flow
Servicing	maintenance-free
Flow Pattern	3-way Mixing/Diverting
Leakage rate	0% for A – AB, <2.0% for B – AB
Controllable flow range	75°
Cv	3
Body pressure rating note	600 psi
Cv Flow Rating	A-port: as stated in chart B-port: 70% of A – AB Cv
Valve body	Nickel-plated brass body
Stem seal	EPDM (lubricated)
Seat	PTFE
Pipe connection	NPT female ends
O-ring	EPDM (lubricated)
Ball	stainless steel
Non-Spring	TR
- -	LRB(X)
	NRB(X) N4

Safety notes



Suitable actuators

Materials

 WARNING: This product can expose you to lead which is known to the State of California to cause cancer and reproductive harm. For more information go to www.p65warnings.ca.gov

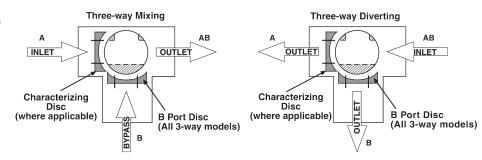
Product features

Application

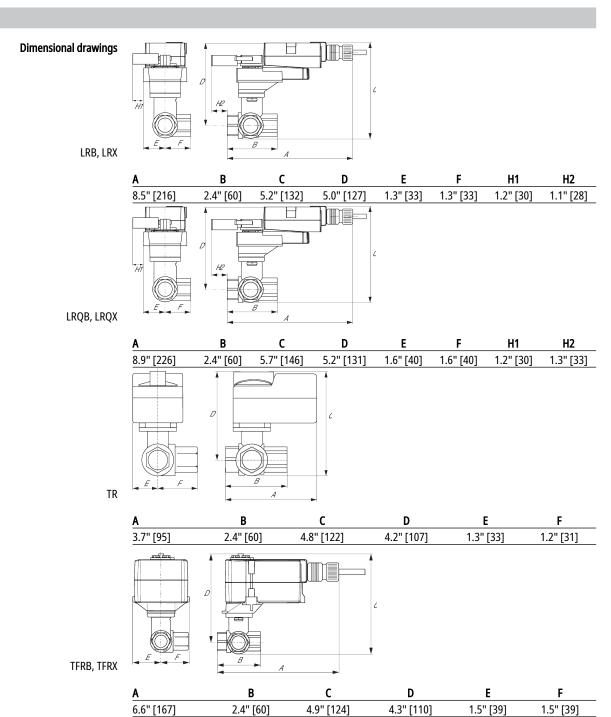
This valve is typically used in air handling units on heating or cooling coils, and fan coil unit heating or cooling coils. Some other common applications include Unit Ventilators, VAV box re-heat coils and bypass loops. This valve is suitable for use in a hydronic system with variable or constant flow.



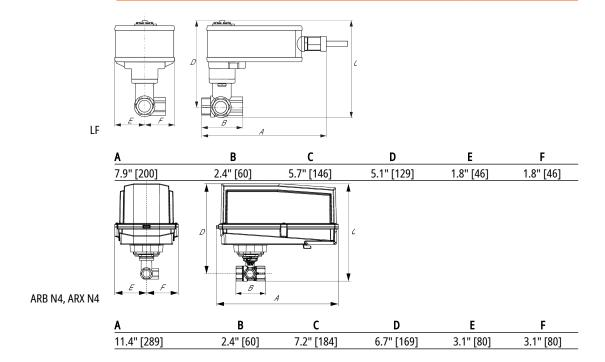
Flow/Mounting details



Dimensions















IAChi	$\alpha \circ \alpha \circ$		242
Techr	ша	K VI	ala

Electrical data	Nominal voltage	AC 100240 V
	Nominal voltage frequency	50/60 Hz
	Power consumption in operation	2.5 W
	Power consumption in rest position	1.3 W
	Transformer sizing	5 VA (class 2 power source)
	Electrical Connection	18 GA appliance cable, 3 ft [1 m], with 1/2" conduit connector
	Overload Protection	electronic throughout 095° rotation
Functional data	Position feedback U note	No Feedback
	Direction of motion motor	selectable by ccw/cw mounting
	Direction of motion fail-safe	reversible with cw/ccw mounting
	Angle of rotation	Max. 95°, 90°
	Angle of rotation note	90°
	Running Time (Motor)	75 s
	Running time fail-safe	<75 s
	Noise level, motor	50 dB(A)
	Noise level, fail-safe	50 dB(A)
	Position indication	Mechanical
Safety data	Degree of protection IEC/EN	IP42
	Degree of protection NEMA/UL	NEMA 2 UL Enclosure Type 2
	Agency Listing	cULus acc. to UL60730-1A/-2-14, CAN/CSA
		E60730-1:02, CE acc. to 2014/30/EU
		Listed to UL 2043 - suitable for use in air plenums
		per Section 300.22(c) of the NEC and Section 602.2 of the IMC
	Quality Standard	ISO 9001
	Ambient temperature	-22122°F [-3050°C]
	Storage temperature	-40176°F [-4080°C]
	Ambient humidity	max. 95% r.H., non-condensing
	Servicing	maintenance-free
Weight	Weight	1.6 lb [0.80 kg]
Materials	Housing material	UL94-5VA

Electrical installation



INSTALLATION NOTES
A Actuators with appliance cables are numbered.

Provide overload protection and disconnect as required.



Technical data sheet TFRB120

Actuators may be connected in parallel. Power consumption and input impedance must be observed.

Meets cULus requirements without the need of an electrical ground connection.

Warning! Live Electrical Components!

During installation, testing, servicing and troubleshooting of this product, it may be necessary to work with live electrical components. Have a qualified licensed electrician or other individual who has been properly trained in handling live electrical components perform these tasks. Failure to follow all electrical safety precautions when exposed to live electrical components could result in death or serious injury.

